

Note: Data presented for previous terms represent data as of the end of that term.

Majors are locked in at 10th day



Term

Spring 2019-2020

Student Campus

Degree Level

New/Continuing

Tuition Residency

AII Sex AII

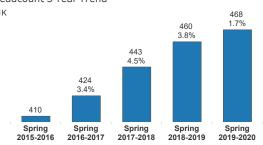
Race/Ethnicity All

Acad Level (BOT)

AII

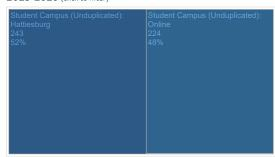
Filters Applied On This Dashboard Degree Level: All New/Continuing: All Tuition Residency: All Sex: All Race/Ethnicity: All Acad Level: All Enrollment Metric Headcount

Headcount 5 Year Trend



Comparison Metric (Unduplicated) Student Campus (Unduplicated)

Headcount by Student Campus (Unduplicated) , Spring 2019-2020 (click to filter)

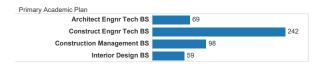


Headcount, Spring 2019-2020, unduplicated (click rows to filter and show drill-down to School, Discipline, and then Student Acad Plan)

Primary Academic Group	Undergraduate	Graduate
Grand Total		2,257
Col of Arts and Sciences	4,645	859
Col of Business & Economic Dev	1,594	209
Col of Education and Human Sci		
Col of Nursing and Health Prof		305
Graduate School		^^

School Desc	Undergraduate	Graduate
Center for Science & Math Edu		19
So Biological, Envir, & Earth S		93
So Communication	413	46
So Computing Sci & Computer En		
So Construction & Design	468	

Primary Discipline		Undergraduate	
Construction and Design		468	
Grand Total	LL		



Undergraduate